BIG2

50-600 MHz Internally Matched IF Amplifier



Device Features

- OIP3 = 41 dBm @ 140 MHz
- Gain = 16 dB @ 140 MHz
- Output P1 dB = 20.5 dBm @ 140 MHz
- NF = 3.2 @ 140MHz at Demo Board



Product Description

BeRex's BIG2 is a high performance InGaP/ GaAs HBT MMIC amplifier, internally matched to 50 Ohms. The BIG2 is designed for high linearity IF amplifier that require excellent gain ,high OIP3 and flatness. It is packaged in a RoHS-compliant with SOT-89 surface mount package.

Typical Performance¹

Parameter			Unit		
	70	140	200	500	MHz
Gain	15.5	16.0	16.0	16.0	dB
S11	-17.0	-22.5	-22.0	-17.5	dB
S22	-13.5	-13.5	-14.0	-15.0	dB
OIP3 ²	40.0	41.0	40.0	38.0	dBm
P1dB	20.0	20.5	20.5	20.2	dBm
Noise Figure	3.3	3.2	3.2	3.3	dB

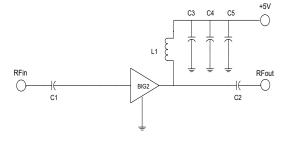
 1 Device performance _ measured on a BeRex evaluation board at 25°C, 50 Ω system.

 $^2\,$ OIP3 _ measured on two tones with a output power $\,8$ dBm/ tone , F2—F1 = 1 MHz.

Applications

Base station Infrastructure/RFID

Applications Circuit



*C1, C2, =330 pF \pm 5%; C3= 100 pF \pm 5%; C4 = 1000 pF \pm 5%

* C5 = 10uF ± 10%; L1 = 560nH ±10%

	Min.	Typical	Max.	Unit
Bandwidth	30		600	MHz
I _c @ (Vc = 5V)	74	84	94	mA
V _c		5.0		V
dG/dT		-0.002		dB/°C
R _{TH}		55.9		°C/W

Absolute Maximum Ratings

Parameter	Rating	Unit
Operating Case Temperature	-40 to +85	°C
Storage Temperature	-55 to +155	°C
Junction Temperature	+220	°C
Operating Voltage	+7.0	V
Supply Current	180	mA
Input RF Power	24	dBm

Operation of this device above any of these parameters may result in permanent damage.

BeRex

•email: <u>sales@berex.com</u>

1

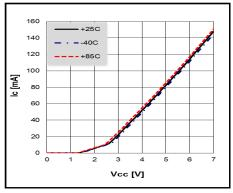
Specifications and information are subject to change and products may be discontinued without notice. BeRex is a trademark of BeRex.

All other trademarks are the property of their respective owners. © 2014 BeRex

BIG2

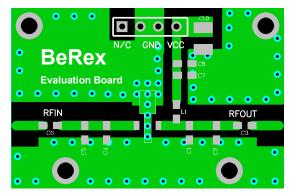
50-600 MHz Internally Matched IF Amplifier





V-I Characteristics

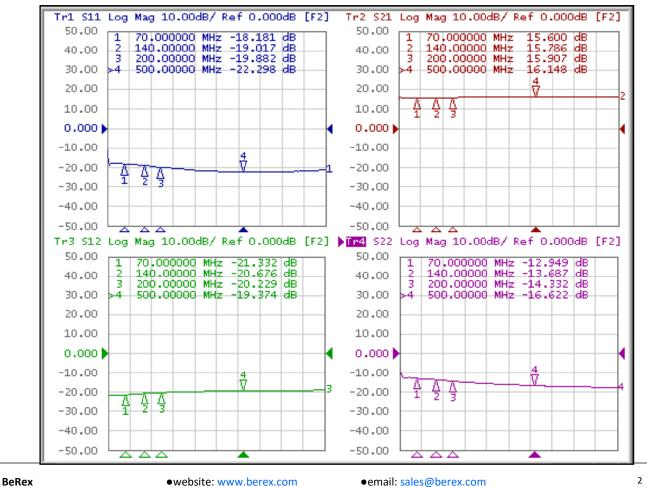
BeRex SOT89 Evaluation Board



*Dielectric constant _ 4.2 *RF pattern width 52mil *31mil thick FR4 PCB

Typical Device Data

S-parameters (Vc=5V, Ic=83mA, T=25°C)



Specifications and information are subject to change and products may be discontinued without notice. BeRex is a trademark of BeRex.



S-Parameter

Eroa	S11	S11	S21	S21	S12	S12	S22	S22
Freq	[Mag]	[Ang]	[Mag]	[Ang]	[Mag]	[Ang]	[Mag]	[Ang]
10	0.187	115.549	0.084	-9.417	6.255	169.273	0.306	21.492
50	0.125	169.888	0.084	4.269	5.991	179.597	0.230	-19.298
100	0.118	161.079	0.088	6.932	6.080	178.471	0.219	-36.430
150	0.110	153.957	0.093	7.905	6.173	177.055	0.204	-50.812
200	0.101	147.131	0.097	7.639	6.242	175.131	0.192	-63.246
250	0.093	140.839	0.101	6.973	6.293	173.094	0.182	-73.023
300	0.087	134.988	0.103	6.110	6.340	171.053	0.172	-80.582
350	0.082	132.110	0.104	5.548	6.345	169.314	0.163	-88.471
400	0.081	125.136	0.106	4.916	6.390	167.388	0.156	-93.145
450	0.078	119.954	0.107	4.277	6.398	165.652	0.152	-97.735
500	0.077	112.538	0.107	3.755	6.415	163.578	0.148	-100.771
550	0.077	103.617	0.109	3.148	6.440	161.482	0.143	-103.798
600	0.076	97.304	0.109	2.749	6.423	159.524	0.141	-106.078

(Vdevice = 5.0V, Icc = 83mA, T = 25 °C, calibrated to device leads)



Application Circuit: 70-500 MHz

Typical Performance (Vd = 5V, Ic = 83mA, T = 25°C)

Freq	MHz	70	140	200	500
S21	dB	15.6	15.8	15.9	15.9
S11	dB	-19.6	-22.6	-22.4	-17.4
S22	dB	-13.1	-13.5	-14.1	-15.0
P1	dBm	20.3	20.7	20.9	20.0
OIP3	dBm	40.0	41.5	40.1	38.2
NF	dB	3.3	3.3	3.3	3.2

Typical Performance (Vd = 4.7V, Ic = 74mA, T = 25°C)

Freq	MHz	70	140	200	500
S21	dB	15.6	15.8	15.8	15.8
S11	dB	-19.9	-23.1	-22.7	-17.4
S22	dB	-13.0	-13.4	-14.0	-14.9
P1	dBm	19.4	19.6	19.8	19.2
OIP3	dBm	38.3	40.3	38.0	36.7
NF	dB	3.3	3.3	3.2	3.2

Typical Performance (Vd = 4.5V, Ic = 68mA, T = 25°C)

Freq	MHz	70	140	200	500
S21	dB	15.6	15.7	15.8	15.8
S11	dB	-20.2	-23.5	-23.0	-17.5
S22	dB	-13.0	-13.4	-14.0	-14.9
P1	dBm	18.6	18.8	18.9	18.6
OIP3	dBm	38.0	38.5	37.5	35.5
NF	dB	3.2	3.2	3.1	3.1

Typical Performance (Vd = 4V, Ic = 53mA, T = 25°C)

Freq	MHz	70	140	200	500
S21	dB	15.5	15.6	15.7	15.7
S11	dB	-21.2	-25.2	-24.1	-17.7
S22	dB	-12.7	-13.1	-13.8	-14.7
P1	dBm	16.5	16.5	16.4	16.2
OIP3	dBm	33.5	32.9	31.6	31.5
NF	dB	3.1	3.1	3.0	3.0

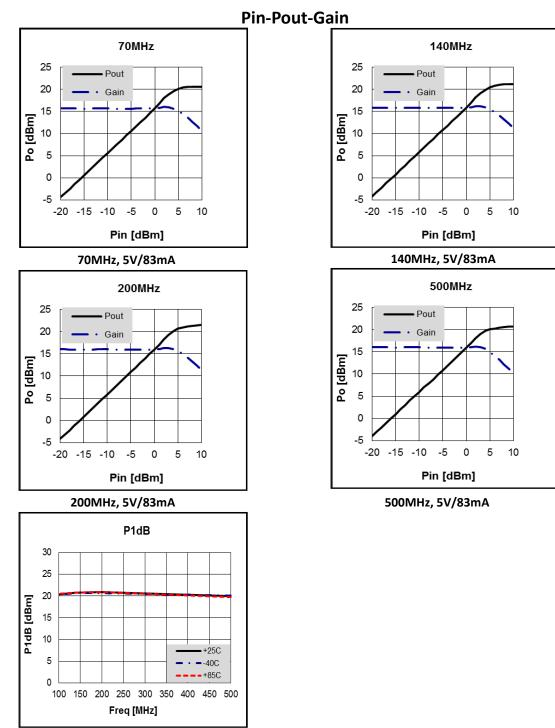
Specifications and information are subject to change and products may be discontinued without notice. BeRex is a trademark of BeRex.

All other trademarks are the property of their respective owners. @ 2014 BeRex

BIG2

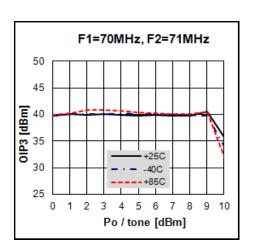
50-600 MHz Internally Matched IF Amplifier

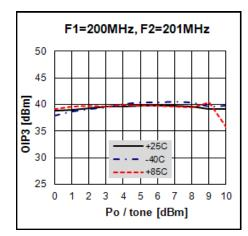


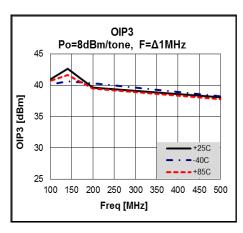


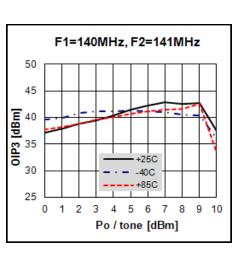
Device Performance

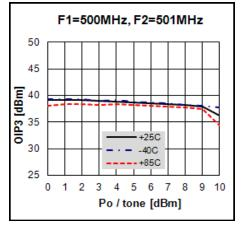






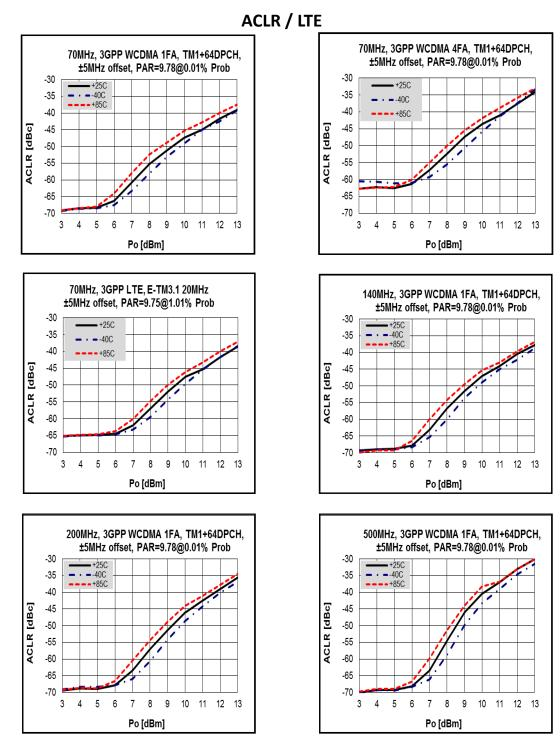




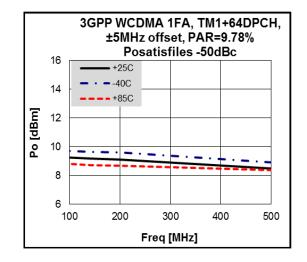


OIP3

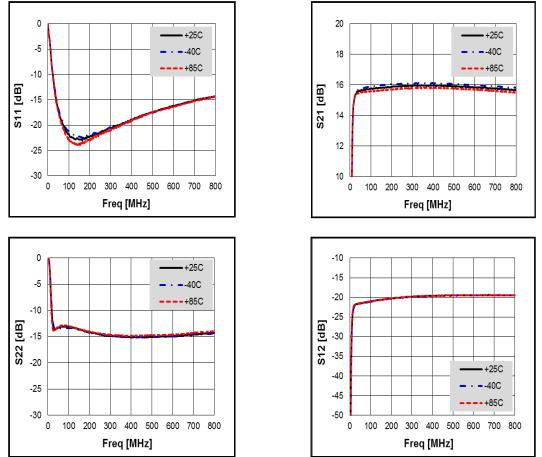








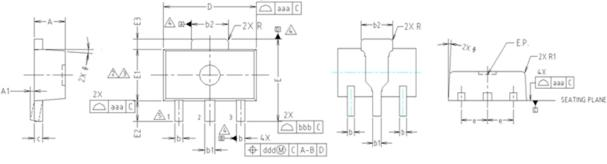
S-Parameters over Temperature



8







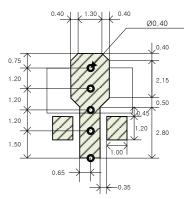
NOTE: 1. DIMENSIONS IN MILLIMETERS.

- DIMENSION D DOES NOT INCLUDE MOLD FLASH, PROTRUSIONS DR GATE BURRS. MOLD FLASH, PROTRUSIONS OR GATE BURRS SHALL NOT EXCEED 8.5mm PER END. DIMENSION E1 DOES NOT INCLUDE INTERLEAD FLASH OR PROTRUSION. INTERLEAD FLASH OR PROTRUSION SHALL NOT EXCEED 8.5mm PER SIDE.
- DIMENSIONS D AND E1 ARE DETERMINED AT THE OUTMOST EXTREMES OF THE PLASTIC BODY EXCLUSIVE OF MOLD FLASH, TIE BAR BURRS, GATE BURRS AND INTERLEAD FLASH, BUT INCLUDING ANY MISMATCH BETWEEN THE TOP AND BOTTOM OF THE PLASTIC BODY.
- A DATUMS A, B AND D TO BE DETERMINED 8.18mm FROM THE LEAD TIP.
- ▲ TERMINAL NUMBERS ARE SHOWN FOR REFERENCE ONLY.

YMEOL			IETERS		NOTE
	MINIMUM		INAL	MAXIMUM	NOTE
A	1.40	1.	50	1.60	
A1	0.00		-	0.10	
b	0.38	0.	42	0.48	
Ь1	0.48	0.	52	0.58	
b2	1.79	1.	82	1.87	
С	0.40	0.	42	0.46	
D	4.40	4.	50	4.70	2,3
D E E1	3.70	4.	00	4.30	
E1	2.40	2.	50	2.70	2,3
E2	0.80	1.	00	1.20	
E3	0.40	0.	50	0.60	
e					
0					
R					
R1	-	· ·		0.20	
YMBOL	TOLERANCES OF AND POSI	FORM	NOTE		
000	0.15				

Suggested PCB Land Pattern and PAD Layout

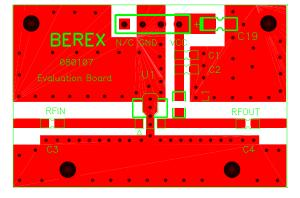
PCB Land Pattern



Note : All dimension _ millimeters



PCB Mounting



Rev. C



Package Marking Tape & Reel SOT89 Packaging information: SOT-89 - Part Orientation BIG2 00 0 0 C Tape Width (mm): 12 YYWWXX Reel Size (inches): 7 Device Cavity Pitch (mm): 8 YY = Year, WW = Working Week, XX = Wafer No. Devices Per Reel: 1000 Direction of Feed Pin 1

Lead plating finish

100% Tin Matte finish

(All BeRex products undergoes a 1 hour, 150 degree C, Anneal bake to eliminate thin whisker growth concerns.)

MSL / ESD Rating

ESD Rating:	Class 1C
Value:	Passes <2000V
Test:	Human Body Model (HBM)
Standard:	JEDEC Standard JESD22-A114B

MSL Rating: Level 1 at +265°C convection reflow

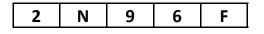
Standard: JEDEC Standard J-STD-020





NATO CAGE code:

BeRex



•website: <u>www.berex.com</u> •email: <u>sales@berex.com</u> formation are subject to change and products may be discontinued without notice. BeRex is a tradem

10

Specifications and information are subject to change and products may be discontinued without notice. BeRex is a trademark of BeRex. All other trademarks are the property of their respective owners. © 2014 BeRex