Science. Applied to Life.™

ALL AND TO MARK

A SHIWIT FOR

3M Separation and Purification Sciences

3M[™] Zeta Plus[™] Depth Filters

High Performance, Scalable, Single-Use System

3M[™] Zeta Plus[™] Encapsulated System

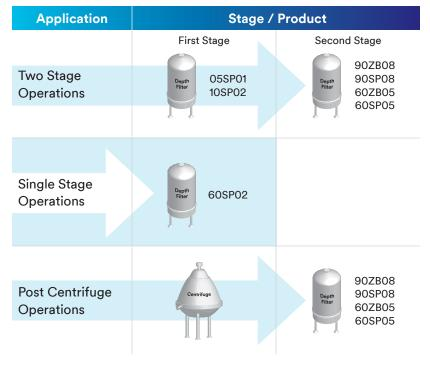
The System of Choice for Single-Use Depth Filtration

High Performance Filter Media

The 3M[™] Zeta Plus[™] Encapsulated System utilizes the high performing Zeta Plus depth filter series media, including the single and dual layer.

- Positive charge is capable of reducing negatively charged DNA, endotoxins and other host cell proteins
- ► The 3M[™] Zeta Plus[™] dual layer media enhances the contaminant holding capacity of the filter media. This allows for larger particles to be trapped in the upstream zone of the more open filter media and smaller particles to be trapped in the downstream zone, reducing premature plugging and helping extend service life of the media.
- Can be used for post fermentation cell culture clarification or downstream impurity removal
- Can be employed independently or in conjunction with centrifugation or tangential flow filtration (TFF)
- Activated carbon and lipid removal media also available

3M[™] Zeta Plus[™] Depth Filter Quick Start Guide



Media Series

SP Media	LA Media	ZB Media
Widest Range	Cleanest	Highly Charged
SP has the widest nominal pore size range relative to other 3M Zeta Plus media offerings, including a greater number of grades as well as grades with larger nominal pore sizes than LA or ZB media.	LA is the cleanest 3M Zeta Plus media family offered. 3M [™] Zeta Plus [™] LA series low aluminum (LA) filter media are designed to provide low levels of extractables, especially aluminum.	ZB media offers a higher charge level than SP or LA media, and offers single layer and dual layer grades with a smaller nominal pore size than either the SP media family or the LA media family.

Sizing Guide

Pore Size Options: 3M[™] Zeta Plus[™] SP, LA and ZB Media

Media Family				
Grades	SP	ZB	LA	Application
5	х			
10	х			Primary
30	X	X	x	
50			X	Secondary
60	x	x	x	
90	X	X	x	Centrate
120		Х		


For reference only. Retention ratings may vary depending on application.

Features & Benefits

Capsule/Manifold Design

Translucent plastic shell (standard capsules, polycarbonate shells)	 Easy detection of the liquid level inside, providing real time monitoring of the filtration process.
Fully encapsulated shell around solid core	 Eliminates the need for a stainless steel housing and the cleaning step after filtration.
Self guiding locking mechanism	 Fast and reliable capsule-to- capsule connectivity.
Lenticular style capsule design	 Consistency between single-use and conventional depth filtration.





3M[™] Zeta Plus[™] Capsules: **Encapsulated Standard Capsule** with Polycarbonate Shells

3M[™] Zeta Plus[™] Capsules: Encapsulated Capsule with Alkaline Resistant* Polyphenylene Oxide/Polystyrene

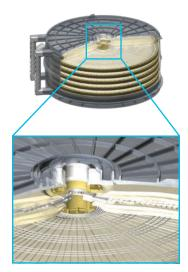


3M[™] Zeta Plus[™] Capsule Family



3M[™] Zeta Plus[™] Filter Media





Model# 16EZB

- Both single and dual layer Zeta Plus filter media are available.
- Excellent performance in throughput and filtration efficiency with proper media selection and sizing.
- ► The 3M[™] Zeta Plus[™] Encapsulated System is a single use depth filtration system
- The complete system is comprised of a holder, two manifolds and the desired number of capsules
- The polycarbonate capsules feature a translucent shell that allows for easy fluid level observation
- A self-guiding locking mechanism ensures fast and reliable connections between capsules

Self Guiding Locking **Mechanism Enables Fast and Reliable** Capsule-To-Capsule Connection

* Based on testing with 1M NaOH and 5% NaClO (Bleach).

3M[™] Zeta Plus[™] Encapsulated System


The System of Choice for Single-Use Depth Filtration

Ergonomically Designed Large Filter Holders

Traditional depth filtration systems utilize lenticular style cartridge filters and a vertical filtration flow path to allow easy access to process liquids and efficient utilization of filter media. However, stacking cartridges from bottom to top can be cumbersome, and dismantling the spent cartridges is often labor intensive.

Features & Benefits

Ergonomically Des	signed Holder System
3M [™] Encapsulated System Holder, Large (Model #16EZB): holder is pivoted between horizontal and vertical positions	 Enables loading and unloading at waist height. Central inlets and outlets minimize fluid spills during post use handing. Holder and capsule design allows the combination of multiple 3M Zeta Plus media types or even multiple 3M filtration products in a single holder.
Vertical flow path	 Reduced footprint during operation.



Recognizing the need for a depth filtration system that is fast, easy and clean, 3M designed filter holders (Model# 16EZB) that can be pivoted between the horizontal position for loading and unloading the capsules and manifolds, and the vertical position for filtration. Allowing loading and unloading at waist height eliminates the need for operators to lift capsules above their heads and reduces the risk of fluid spills when handling spent capsules. The use of the vertical flow path allows for full media utilization and a small system footprint during filtration.

3M[™] Encapsulated System Holders, Small (Model# 16EZA)

The small holder is available for laboratory and pilot scale-up studies, in addition to low volume production filtration. The 1-high holder can accommodate from one to four 0.23 m² capsules, or one 1.6 m² (dual layer) or 2.5 m² (single layer) capsule. The 2-high holder can accommodate up to two 1.6 m² (dual layer) or 2.5 m² (single layer) capsules. The 3 high holder can accommodate up to three 1.6 m² (dual layer) or 2.5 m² (single layer) capsules. Either single stage or two-stage depth filtration can be performed within the same holder. The 1-high small holder has a built-in torque limiter that will signal the operator when the holder assembly is properly sealed. All small holders have been designed to be fully autoclavable for applications where that may be required.

3M[™] Encapsulated System Holders, Large (Model# 16EZB)

The large holder can accommodate up seven 1.6 m² (dual layer) or 2.5 m² (single layer) capsules. This holder is best suited for use in small to large production scale purification processes. However, this holder can also accommodate a single 1.6 m² (dual layer) or 2.5 m² (single layer) capsule should choose to use it for scale up studies.





Figure 1. 3M[™] Zeta Plus[™] Encapsulated System

Two Stage Operations

For two stage purification operations a second pair of manifolds is required between each stage of multistage operations. Manifold and capsule materials should always be the same.

Innovative Capsule/Manifold Design

Two capsule configurations are available for use with the 3M[™] Zeta Plus[™] Encapsulated System.

- Single cell and multicell capsules are available
- Single cells have 0.23 m² of filtration media
- Multicells have 1.6 m² of dual layer media or 2.5 m² of single layer media
- Alkaline resistant capsules available
- Dual stage filtration can be performed in the same holder by using an additional set of manifolds

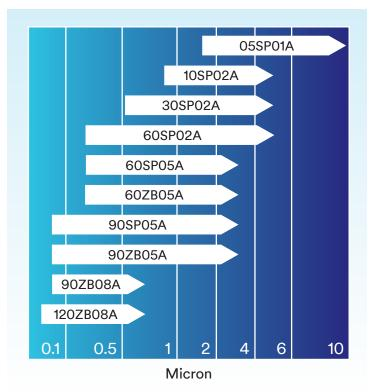


Figure 2. Nominal Retention Ratings for 3M[™] Zeta Plus[™] Dual Layer Grades (For reference only. Retention ratings may vary depending on application.)

*Based on testing with 1M NaOH and 5% NaClO (Bleach).

Additional Formats Available

In addition to the 3M[™] Zeta Plus[™] Encapsulated system, cartridge and sheet options

Zeta Plus Cartridges:

- Produced in 8 inch, 12 inch and 16 inch sizes
- Multiple lenticle and construction configurations
- Dual Layer cartridges are available in SP, ZB and LA media families
- Stainless steel housings for each size available
- Uses the same media as encapsulated systems



Scalability

The 3M[™] Zeta Plus[™] Encapsulated System retains the lenticular filter design and vertical flow path that are characteristics of traditional depth filtration systems. A full range of 3M[™] Zeta Plus[™] capsules is available from benchtop to production scale, which allows for lab scale, pilot testing and scale-up with the same filtration media.



are also available in most media types and grades.

Zeta Plus Sheets:

- Available in SP, ZB and LA media families
- Activated carbon and lipid removal media available on request
- May be die cut to match specific requirements
- Designed for use with commercially available filter presses



Contact your local sales rep for additional information about these formats.

Table 2a. 3M[™] Zeta Plus[™] Laboratory Capsules: Filter Specifications

	BC25, Luer	BC25, Sanitary	
Dimensions			
Single Layer (height by diameter)	6.5 cm × 7.6 cm (2.6 inches × 3 inches)	7.9 cm × 7.6 cm (3.1 inches × 3 inches)	
Dual Layer (height by diameter)	6.9 cm × 7.6 cm (2.7 inches × 3 inches)	8.3 cm × 7.6 cm (3.3 inches × 3 inches)	
Weight			
Dry - Single Layer	≈ 60 g	≈ 64 g	
Dry - Dual Layer	≈ 69 g	≈ 75 g	
Wet Post Blow-Down - Single Layer	≈ 70 g	≈ 75 g	
Wet Post Blow-Down - Dual Layer	≈ 86 g	≈ 93 g	
Materials of Construction			
Shells	Polypropylene		
Ring Seal (dual layer media)	Polypropylene		
Edge Seal Overmold	Glass Fiber Filled Polypropylene		
Luer Cap & Luer-barb Connector	Polypro	pylene	
Volume			
Capsule Fill Volume ¹ - Single Layer	≈ 17	mL	
Capsule Fill Volume ¹ - Dual Layer	≈ 25	5 mL	
Post Blow-Down Hold-up Volume ² - Single Layer	≈ 11	mL	
Post Blow-Down Hold-up Volume ² - Dual Layer	≈ 17 mL		
Miscellaneous			
Effective Filtration Area	25 cm²	25 cm²	
Connector	Luer	Can accommodate both ½" and ¾" Sanitary Style	

¹ Volume of liquid required to fill capsule (experimentally measured).

² Capsule Post blow-down hold-up volume. Estimated volume of residual preconditioning flush liquid after air/gas blow-down, using water as the flush fluid and calculated by post-blow-down weight and flush fluid density. Actual amount depends upon exact blow-down conditions, media type in capsule, the number of capsules in the system, the process fluid, and loading level of the capsule.

Laboratory Capsule Filter Schematics




Table 2b. 3M[™] Zeta Plus[™] Scale-Up Capsules: Filter Specifications

		170 cm² Capsule	340 cm² Capsule	1020 cm² Capsule
Dimensions				
Height × Diameter		4.1" × 8.5" (10	.3 cm × 21.6 cm)	6.0" × 8.5" (15.2 cm × 21.6 cm)
Weight				
Dry - Single Layer		1.0 kg (2.2 lb)	1.0 kg (2.2 lb)	1.4 kg (3.0 lb)
Dry - Dual Layer		1.0 kg (2.2 lb)	1.0 kg (2.3 lb)	1.6 kg (3.5 lbs)
Wet Post Blow-Down - Single L	ayer	1.1 kg (2.4 lb)	1.1 kg (2.5 lb)	1.8 kg (4.0 lb)
Wet Post Blow-Down - Double	Layer	1.2 kg (2.6 lb)	1.3 kg (2.9 lb)	2.4 kg (5.2 lb)
Materials of Construction				
Capsule Shells			Polysulfone	
Separator, Spacer, Vent Cap			Polypropylene	
O-ring			Fluorocarbon	
Endcap & Edge Seals			Thermoplastic Elasto	omer
Hold-up Volume				
Capsule Fill Volume ¹	Single Layer	≈ 0.67 L (≈ 1.5 gal)	≈ 0.69 L (≈ 1.5 gal)	≈ 1.7 L (≈ 3.7 gal)
Capsule Fill volume	Dual Layer	≈ 0.63 L (≈ 1.4 gal)	≈ 0.65 L (≈ 1.4 gal)	≈ 1.6 L (≈ 3.5 gal)
Post Blow-Down Hold-up	Single Layer	≈ 0.12 L (≈ 0.26 gal)	≈ 0.16 L (≈ 0.35 gal)	≈ 0.46 L (≈ 1.0 gal)
Volume ² Dual Layer		≈ 0.15 L (≈ 0.34 gal)	≈ 0.26 L (≈ 0.58 gal)	≈ 0.80 L (≈ 1.8 gal)
Miscellaneous				
Effective Filtration Area		170 cm² (0.18 ft²)	340 cm² (0.37 ft²)	1020 cm² (1.10 ft²)
Connector			1/2" Sanitary Styl	e

¹ Volume of liquid required to fill capsule (experimentally measured).

² Capsule Post blow-down hold-up volume. Estimated volume of residual preconditioning flush liquid after air/gas blow-down, using water as the flush fluid and calculated by post-blow-down weight and flush fluid density. Actual amount depends upon exact blow-down conditions, media type in capsule, the number of capsules in the system, the process fluid, and loading level of the capsule.

IMPORTANT NOTICE: Always operate the filter system within the maximum differential pressure of 2.4 bar (35 psig).

Scale-Up Capsule Filter Schematics




Table 2c. 3M[™] Zeta Plus[™] Production Capsules: Filter Specifications

		Configuration				
		Single Cell Capsule		Multi-Ce	ell Capsule	
		Standard	Alkaline Resistant ¹	Standard	Alkaline Resistant ¹	
Dimensions (Height × Diameter)		5.7 cm × 45.2 cm (2.2" × 17.8")		20.3 cm × 45.2	cm (8.0" × 17.8")	
Weight						
Dry		3.3 kg (7 lbs)	3.4 kg (8 lbs)	10.0 kg (22 lbs)	10.7 kg (24 lbs)	
Wet (post Blow-Down)	4.4 kg (10 lbs)	4.8 kg (11 lbs)	19.3 kg (43 lbs)	19.7 kg (43 lbs)	
Materials of Construction	on					
Filter Media		Filter aids, cellu	llose, binding resin	Filter aids, cellu	ose, binding resin	
Outer Shell		Polycarbonate Polyphenylene oxide / Polystyrene		Polycarbonate	Polyphenylene oxide / Polystyrene	
O-rings		Silicone		Silicone		
Separators, Spacers ar	nd Connectors	Polyp	ropylene	Polypr	Polypropylene	
Edge Seals		Thermopla	stic Elastomer	Thermoplastic Elastomer		
Handles		1	N/A	Nylon		
Hold-up Volume						
Concula Fill Valuma ²	Single Layer	E16E01 & E16R01	1: ≈ 3.8 L (≈ 1.0 gal)	E16E11 & E16R11: ≈ 18.8 L (≈ 5.0 gal)		
Capsule Fill Volume ²	Dual Layer	E16E01 & E16R01	: ≈ 3.4 L (≈ 0.9 gal)	E16E07 & E16R07: ≈ 18.1 L (≈ 4.8 gal)		
Post Blow-Down	Single Layer	E16E01 & E16R01	l: ≈ 0.7 L (≈ 0.2 gal)	0.7 L (≈ 0.2 gal) E16E11 & E16R11: ≈ 7.5 L (≈ 2.0 g		
Hold-up Volume ³	Dual Layer	E16E01 & E16R01: ≈ 1.3 L (≈ 0.4 gal)		E16E07 & E16R07: ≈ 9.0 L (≈ 2.4 gal)		
Maximum Operating Lir	ne Pressure	3.4 bar (50 psig)		3.4 bar (50 psig)		
Maximum Differential P	ressure					
Forward		2.4 bar (35 psid)		2.4 bar (35 psid)		
Effective Filtration Area		0.23 m² (2.4 ft²)			1.6 m² (17.2 ft²) 2.5 m² (27.0 ft²)	

¹ Based on testing with 1M NaOH and 5% NaClO (Bleach).

² Volume of liquid required to fill capsule (experimentally measured).

³ Capsule Post blow-down hold-up volume. Estimated volume of residual preconditioning flush liquid after air/gas blow-down, using water as the flush fluid and calculated by post-blow-down weight and flush fluid density. Actual amount depends upon exact blow-down conditions, media type in capsule, the number of capsules in the system, the process fluid, and loading level of the capsule.

Single-Use Capsule Filter Schematic

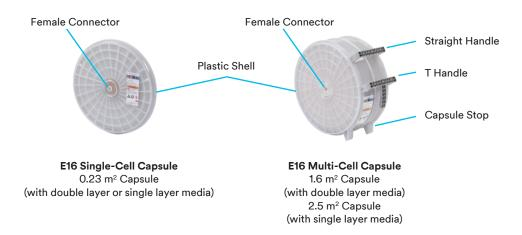


Table 2d. 3M[™] Encapsulated System Manifold Specifications

	Configuration		
	Standard Alkaline Resistant ¹		
Dimensions (Height × Diameter)	5.2 cm × 45.2 cm (2.0" × 17.8")		
Connector	1.5" Sani	tary Style	
Material	Polycarbonate Polyphenylene oxide / Polystyrene		
Weight	4.4 kg (9.6 lbs) 4.7 kg (10.4 lbs)		
Hold up Volume Per Set	< 250 mL (<0.07 gal)		

Single-Use Manifold Filter Schematic

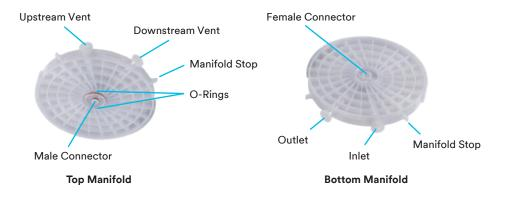


Table 3. 3M[™] Encapsulated System Holder Specifications

	Holder Model		
	Small Holder (Model# 16EZA)	Large Holder (Model# 16EZB)	
Maximum Operating Pressure	5.2 cm × 45.2 cm (2.0" × 17.8")		
Materials of Construction			
Frame	304 Stainless Steel	304 Stainless Steel	
End Plates	304 Stainless Steel	304 Stainless Steel	
Support Rods	440 Stainless Steel	316 Stainless Steel	
Stand	304 Stainless Steel	304 Stainless Steel	
Hand Wheels	300 Series Stainless Steel	300 Series Stainless Steel	
Gear Box	N/A	Epoxy Coated Cast Iron Cover Shrouded in 304 Stainless Steel	
Locking Bar	N/A	304 Stainless Steel	
Casters	Stainless Steel	Stainless Steel	
Wheels	Phenolic	Polyurethane	
Material			
Standard	Mechanical Polish Finish (4552601)	Mechanical Polish Finish (6123502)	
Special	Electropolish Finish (4552602)	N/A	

Table 4. 3M[™] Encapsulated System Holder Capacity

Model	Single Stage		Stage Two Stage	
Woder	E16E01 Capsule	E16E07/E16E11 Capsule	E16E01 Capsule	E16E07/E16E11 Capsule
16EZA	4	1	2	N/A
16EZB	N/A	7	N/A	6

Table 4a. 3M[™] Single Cell Capsule Capacities

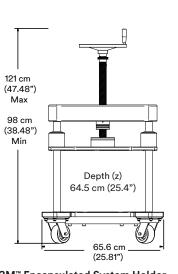
Holder	Single Cell Capsules (E16E01, E16R01, BV800)			
Holder	Single Stage Filtration (one set of manifolds) Two Stage Filtration* (two sets of manifo			
Small, 1-high (Part #4552601)	up to 4	2 to 3		
Small, 2-high (Part #4552603)	up to 9	5 to 8		
Small, 3-high (Part #4552604)	up to 11	6 to 9		
Large (Part #6123502)	4 to 26	2 to 23		

Table 4b. 3M[™] Multi-Cell Capsule Capacities

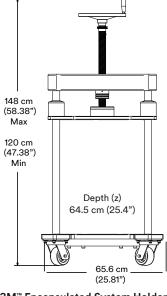
Holder	Multi-Cell Capsules (E16E07, E16R07, E16E11, E16R11, BV5600)			
Holder	Single Stage Filtration (one set of manifolds) Two Stage Filtration* (two sets of mani			
Small, 1-high (Part #4552601)	1	n/a		
Small, 2-high (Part #4552603)	2	2		
Small, 3-high (Part #4552604)	3	2		
Large (Part #6123502)	up to 7	2 to 6		

*Number of 3M production capsules which will fit in a 3M holder along with two sets of 3M manifolds. For example, 2 single cell production capsules in the first stage followed by 1 single cell production capsule in the second stage meets the maximum of 3 single cell production capsules for Part Number 4552601.

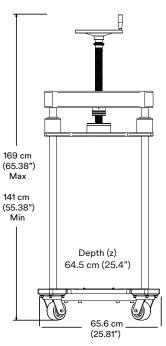
Figure 9. Small Holder Family (Model# 16EZA) Dimensions



3M[™] Encapsulated System Holder, Small, One-High Part #4552601

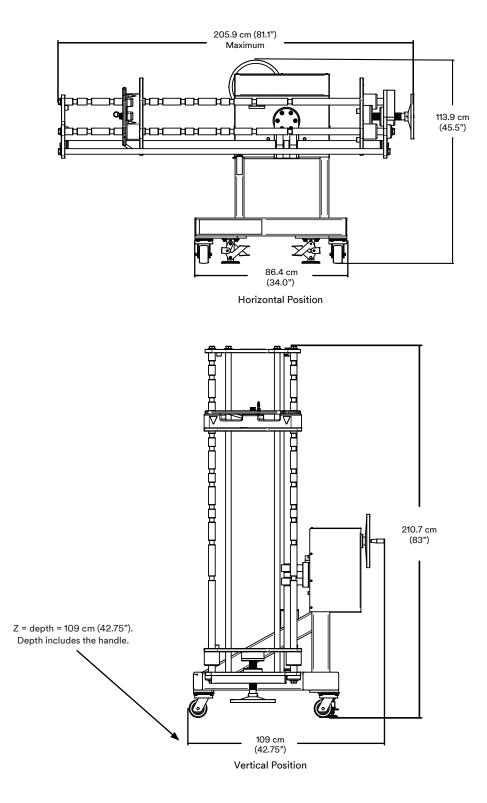


3M[™] Encapsulated System Holder, Small, Two-High Part #4552603



3M[™] Encapsulated System Holder, Small, Three-High Part #4552604

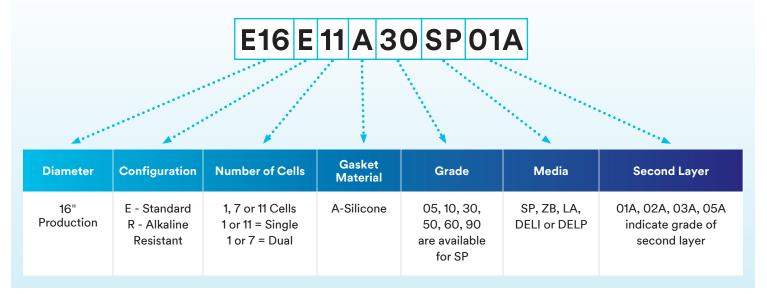




3M[™] Encapsulated System Holder, Large, Part #6123502

Capsule Ordering Guide

Capsule Product Naming Convention



Capsule Filter Ordering Information - Double Layer (U.S. Customers)

Catalog Number	Configuration	Number of Cells	Gasket Material	Grade			
E16	E - Standard R - Alkaline Resistant*	01 - 1 Cell 07 - 7 Cell	A-Silicone	05SP01A 10SP02A 30SP02A 30SP03A 60SP01A	60SP02A 60SP03A 60SP05A 90SP05A 90SP08A 60LA05A 90LA05A 90LA08A	120ZB05A 120ZB08A 120ZB10A 60ZB05A 90ZB05A 90ZB08A	DELP08A

Capsule Filter Ordering Information - Single Layer (U.S. Customers)

Catalog Number	Configuration	Number of Cells	Gasket Material	Grade		
E16	E - Standard R - Alkaline Resistant*	01 - 1 Cell 11 - 11 Cell	A-Silicone	30LA 60LA 90LA	10SP 30SP 50SP 60SP 90SP	30ZB 60ZB 90ZB 120ZB DELP

Manifold Ordering Information

Manifold Part	3M PI Part Number	3M ID	
Manifold Set (Standard)	6128901	70020256221	
Manifold Set (Alkaline Resistant*)	6129001	70020262369	

Filter Holder Ordering Information

Model Name	3M Catalog ID (U.S. Customers)	Description	3M ID
	4552601	3M™ Encapsulated System Holder, Small, One-High	70020310846
16EZA	4552603	3M [™] Encapsulated System Holder, Small, Two-High	70020310861
	4552604	3M™ Encapsulated System Holder, Small, Three-High	70020310879
16EZB	6123502	3M™ Encapsulated System Holder, Large	70020252899

Scale-Up Capsules - Dual Layer

3M Catalog ID (U.S. Customers)	EFA cm ²	Material Code	Grade		
E	0170 0340 1020	FSA	05SP01A 60LA05A 10SP02A 90LA05A 30SP02A 90LA08A 30SP03A 60ZB05A 60SP01A 90ZB05A 60SP02A 90ZB05A 60SP03A 120ZB05A 60SP05A 120ZB05A 90SP05A 120ZB10A		

Scale-Up Capsules - Single Layer

3M Catalog ID (U.S. Customers)	EFA cm ²	Material Code	Grade		
E	0170 0340 1020	FSA	05SP 10SP 30SP 50SP 60SP 90SP	30LA 50LA 60LA 90LA	30ZB 60ZB 90ZB 120ZB DELI DELP

* Based on testing with 1M NaOH and 5% NaClO (Bleach). See Chemical Compatibility Guide (70-0202-2023-5/LITPHG03) for more information.



Intended Use: 3M[™] Zeta Plus[™] single-use filter products are intended for use in biopharmaceutical processing applications of aqueous and chemical based pharmaceuticals (drugs) and vaccines in accordance with the product instructions and specifications, and cGMP requirements, where applicable. Since there are many factors that can affect a product's use, the customer and user remain responsible for determining whether the 3M product is suitable and appropriate for the user's specific application, including user conducting an appropriate risk assessment and evaluating the 3M product in user's application.

Restricted Use: 3M advises against the use of these 3M products in any application other than the stated intended use(s), since other applications have not been evaluated by 3M and may result in an unsafe or unintended condition. Do not use in any manner whereby the 3M product, or any leachable from the 3M product, may become part of or remains in a medical device that is regulated by any agency, and/or globally exemplary agencies, including but not limited to: a) FDA, b) European Medical Device Directive (MDD), c) Japan Pharmaceuticals and Medical Devices Agency (PMDA) or in applications involving permanent implantation into the body; Life-sustaining medical applications; Applications requiring food contact compliance.

Product Selection and Use: Many factors beyond 3M's control and uniquely within user's knowledge and control can affect the use and performance of a 3M product in a particular application. As a result, end-user is solely responsible for evaluating the product and determining whether it is appropriate and suitable for end-user's application, including completing a risk assessment that considers the product leachable characteristics and its impact on drug safety conducting a workplace hazard assessment and reviewing all applicable regulations and standards (e.g., OSHA, ANSI, etc.). Failure to properly evaluate, select, and use a 3M product and appropriate safety products, or to meet all applicable safety regulations, may result in injury, sickness, death, and/or harm to property.

Warranty, Limited Remedy, and Disclaimer: Unless a different warranty is specifically stated on the applicable 3M product packaging or product literature (in which case such warranty governs), 3M warrants that each 3M product meets the applicable 3M product specification at the time 3M ships the product. 3M MAKES NO OTHER WARRANTIES OR CONDITIONS, EXPRESS OR IMPLIED, INCLUDING, BUT NOT LIMITED TO, ANY IMPLIED WARRANTY OR CONDITION OF MERCHANTABILITY, FITNESS FOR A PARTICULAR PURPOSE, OR ARISING OUT OF A COURSE OF DEALING, CUSTOM, OR USAGE OF TRADE. If a 3M product does not conform to this warranty, then the sole and exclusive remedy is, at 3M's option, replacement of the 3M product or refund of the purchase price.

Limitation of Liability: Except for the limited remedy stated above, and except to the extent prohibited by law, 3M will not be liable for any loss or damage arising from or related to the 3M product, whether direct, indirect, special, incidental, or consequential (including, but not limited to, lost profits or business opportunity), regardless of the legal or equitable theory asserted, including, but not limited to, warranty, contract, negligence, or strict liability.



3M Separation and Purification Sciences Division 400 Research Parkway Meriden, CT 06450 USA Phone: 1-800-243-6894

1-203-237-5541 Web: www.3M.com/bioprocessing