# Handles with lock

Aluminium



#### STANDARD EXECUTIONS

- RH-FG9-11: ground anodised aluminium, natural colour, semi-matte finish.
- RH-FG9-14: ground anodised aluminium, black colour, semi-matte finish

### STATOR AND ROTOR

Chrome-plated zinc alloy.

### NUT

Chrome-plated zinc alloy (M19x1).

### CLOSING LEVER (TO BE ORDERED SEPARATELY)

Zinc-plated steel, 3 mm thickness. Assembly by means of zinc-plated steel hexagonal nut and spring washer, included in the supply.

### TWO KEYS

Nickel-plated brass cylinder, nickel-plated steel handle. Removable in two positions at  $90^{\circ}$ .

### ROTATION

90°.

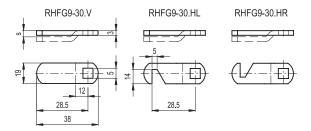
### SPECIAL EXECUTIONS AND ACCESSORIES

Levers in different colours.

Conversion Table 1 mm = 0.039 inch

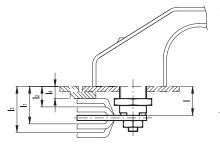
mm 165 inch

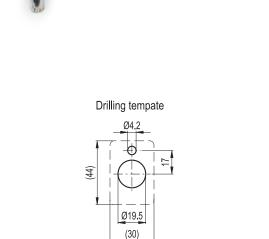
6.50

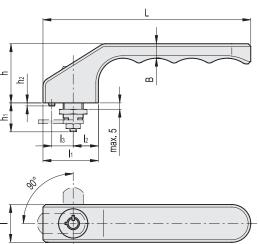


## METRIC

Code	-1	11	12	<b>I</b> 3	14	S	Δ'Δ
RHFG9-30.000.V	13.5	-	-	-	-	-	14
RHFG9-30.000.H	13.5	-	-	-	-	-	14
RHFG9-30.003.V	13.5	16.7	10.3	-	-	3.2	14
RHFG9-30.003.HL	13.5	16.7	10.3	-	-	3.2	14
RHFG9-30.003.HR	13.5	16.7	10.3	-	-	3.2	14
RHFG9-30.006.V	13.5	-	-	19.9	7.1	6.4	14
RHFG9-30.006.HL	13.5	-	-	19.9	7.1	6.4	14
RHFG9-30.006.HR	13.5	-	-	19.9	7.1	6.4	14







	▼									METRIC
Code	L	В	h	h1	h2	1	l1	12	13	Δ'Δ
RHFG9-30.165.11	165	11.5	47	23	2	30	44	20	17	228
RHFG9-30.165.14	165	11.5	47	23	2	30	44	20	17	228



Latches