



ULP (ULTRA-LOW-POWER) WIFI IOT COMBO SENSORS (VIBRATION AND INCLINATION) WITH BUILT-IN DATA LOGGER



MECHANICAL DRAWING



STEP FILE



MOTT TOOLKIT FOR IOT SENSOR





MAIN FEATURES



• ULP (Ultra Low Power) Wifi technology



 First wireless combo sensors on the market integrating accelerometer/inclinometer/ shock sensors



 High precision bi-axis inclinometer ±15° or ±30° with great measurement repeatability (±0.003° on full Scale for ±15B version).



 Waterproof (IP67|NEMA 6) and Rugged aluminum casing,



 High accuracy bi-axis inclinometer ±15° or ±30°



 Embedded data logger: up to 5 million data points (with events dating)



• Over the Air Firmware Upgrade via WIFI







Store and Forward+:
 lossless data transmission



 IIOT Ready: integrates MQTT data exchange, an open-source Internet of Things (IOT) protocol



 Excellent radio link relying on the radio antenna diversity developed by Beanair®




- Smart and Flexible power supply:
- Internal Rechargeable Lithium Battery (780 mAh)
- External 5VDC power supply compatible with both USB power and solar energy harvesting

Document version: V2.2 Date: 15/07/2022





APPLICATIONS



Ground Vibration Monitoring

Structural Health Monitoring

Test and Measurment

Land Surveying

Condition Monitoring



AN OPEN-STANDARD & INDUSTRIAL WIFI TECHNOLOGY


- ULP (Ultra Low power) Wifi IEEE 802.11 b/g/n
- Lower total cost of ownership-works with existing access points
- Large installed base and consequent broad-based familiarity with configuration, use and troubleshooting at the physical and link layers
- Easy provisioning & IT friendly: our ULP wifi sensors use IP-over-Ethernet networking environment







MOTT | OPEN-STANDARD INTERNET OF THINGS PROTOCOL.



EHR-AUXILIARY POWER SUPPLY COMPATIBLE WITH SOLAR ENERGY HARVESTING 8-24VDC



A RELIABLE WIFI TECHNOLOGY THANKS TO OUR "STORE AND FORWARD+" FUNCTION



The store and forward technique works by storing the message transmitted by the BeanDevice® Wilow X-INC to a Wifi access point/ Wifi receiver. If the message is not received due to a network disruption, it will be retransmitted on the next transmission cycle. This technique allows to bring a lossless data transmission.

User can also enable the Hard real-time option; i.e. the message must be received by the Wifi Access Point/Wifi Receiver within the confines of a stringent deadline. It is automatically deleted if it failed to reach its destination within the allotted time span





TECHNICAL SPECIFICATIONS

PRODUCT REFERENCE

BND-WILOW-WIFI-X-INC-ACCMR-INCMR-MO-EXPWR

ACCMR – Measurement Range:	INCMR - Measurement Range:	MO - Mounting option	EXPWR -Auxiliary External Power supply
2G: ±2g measurement range	15B : bi-axis ±15°	BR - 90° Mounting bracket	
10G: ±10g measurement range	30B : bi-axis ±30°	M - Magnetic Mounting	EHR - Power supply compatible with solar energy harvesting 8-24VDC

Example 1: BND-WILOW-WIFI-2G-15B-BR - ULP Wifi Combo sensors accelerometer (measurement range ±2g) and Inclinometer (measurement range ±15° Bi-axis) with 90° bracket mounting

Example 2: BND-WILOW-WIFI-10G-30B-M - ULP Wifi Combo sensors accelerometer (measurement range ±10g) and Inclinometer (measurement range ±30° Bi-axis) with magnet mounting

Example 3: BND-WILOW-WIFI-2G-15B-EHR - ULP Wifi Combo sensors accelerometer (measurement range ±2g) and Inclinometer (measurement range ±15° Bi-axis) , with auxiliary external Power supply compatible with Energy Harvesting 8-24VDC

ACCELEROMETER SPECIFICTIONS		
Accelerometer technology	High precision accelerometer based on MEMS technology	
Measurement range	two versions: ±2g and ±10g	
Sensitivity	±2g Version : 660 mV/g ±10q version: 200 mV/q	
Typical non-linearity	±0.1% FS	
Analog to Digital converter	24-bit delta-sigma with temperature compensation Synhcronous measurement channel	
Sensor frequency response (-3 dB)	DC to 800 Hz	
Maximum sampling rate	2 kSPS per axis	
Noise spectral density	±2g Version : 45 μg/vHz	
Zero-g Offset Variation from RT over Temp	±2g Version : ±0.2 mg/°C ±10g version: ±0.1 mg/°C	
Sensitivity Variation from RT over Temp	±2g Version : ±0.01 %/°C (XY) , ±0.02 %/°C (Z) ±10g version: ±0.01 %/°C	
Offset Ratiometric Error	±2g Version : 4mg	
Sensitivity Ratiometric Error	±2g Version : ±1.25 % (X-Y) , ±0.2 % (Z)	
Cross Axis Sensitivity	0.02	





TECHNICAL SPECIFICATIONS

ADVANCED VIBRATION ANALYSIS TOOL (AVAILABLE ON BEANSCAPE® WILOW® PREMIUM AND RA)		
Software Filter	Low-Pass Infinite Impulse Response Filter (IIR)	
Fast Fourrier Transform (FFT)	 Online and Offline FFT FFT Window Type (offline FFT only): Recangular/Hamming/Hann/Blackman/Blackman Harris/ Gaussian/Kaiser/Taylor/Triangular/Flattop/Bartlett Hann Automatic FFT Report (Email Transmission) Configurable Number of FFT points, 128 to 32768 points 	
Peak Particle de Velocity (PPV)	Available only on the BeanDevice® Wilow ® AX-3D with ±2g of range: • PPV Log file (Email Transmission) • Automatic DIN4150-3 report (Email Transmission)	
Displacement measurement	Available only on the BeanDevice® Wilow® AX-3D with ±2g of range	

INCLINOMETER SENSOR SPECIFICATIONS		
Inclinometer Technology	Inclinometer based on MEMS Technology	
Measurement resolution (Bandwidth 10 Hz)	0.001° or 0.0174 mm/m or 3.6 arc seconds	
Measurement Repeatbility (Full scale, @25°C, Static Measurement mode : LowDutyCycle or Alarm mode)	±15B Version: ±0.003° or ±0.052 mm/m or ±10.8 arc seconds ±30B Version: ±0.004° or ±0.070 mm/m or ±14.4 arc seconds	
Noise spectral density DC to 100 Hz	0.0004 °/\Hz	
Offset temperature dependency (temperature range –25°C to +85°C)	±0.002 °/°C	
Sensitivity temperature dependency (temperature range –25°C to +85°C)	±0.005 %/°C with temperature compensation	
Long term stability (@23°C)	< 0.004 °	
Analog to Digital converter	24-bit delta-sigma analog-to-digital with temperature compensation Synchronous measurement channel	
Sensor frequency Response (-3dB)	DC to 28 Hz	

REMOTE CONFIGURATION PARAMETERS	
Data Acquisition mode (SPS = sample per second)	Low Duty Cycle Data Acquisition (LDCDA) Mode: 1s to 24 hour Alarm -Low duty cycle: 1s to 24 hour Streaming mode: 100 SPS by default Streaming with event-trigger (SET) Mode: 100 SPS by default
Sampling Rate (in streaming packet mode)	Minimum: 1 SPS per axis Maximum: 2 kSPS per axis
Alarm Threshold	Three level of Alarms (Alert-Action-Alarm)
Power Mode	Battery Saver & Active power modes





TECHNICAL SPECIFICATIONS

RF SPECIFICATIONS	
Wireless Protocol Stack	IEEE 802.11 b/g/n
WSN Topology	Point-to-Point / Star / Cluster-Tree
Data rate	UDP: 16 Mbps TCP: 13 Mbps
RF Characteristics	ISM 2.4GHz. Antenna diversity architecture designed by BeanAir®
Receiver Sensitivity	-95.7 dBm @1 DSSS -74.0 dBm @54 OFDM
Maximum Radio Range	200m (L.O.S), Radio range be extended by adding Wifi Bridge/Repeater
Antenna	Antenna diversity : 2 omnidirectional antenna with a gain of 2.8 dBi
OTA	Over the air firmware upgrade via WIFI

EMBEDDED DATA LOGGER	
Storage Capacity	up to 5 million data points
Wireless data downloading	3 minutes to download the full memory (average time)

ENVIRONMENTAL AND MECHANICAL	
Casing	Aluminum casing Dimensions in mm (LxWxH):35x59x65 mm without antenna & eyelet, Weight (with internal battery, w/o mounting option): 220g
IP NEMA Rating	IP67 Nema 6
Shock resistance	100g during 50 ms
Operating Temperature	-40 °C to +65 °C
Norms & Radio Certifications	CE Labelling Directive R&TTE (Radio) ETSI EN 300 328(Europe) FCC (North America) ARIB STD-T66 Ver. 3.6 (Japan) ROHS - Directive 2002/95/EC





TECHNICAL SPECIFICATIONS

INCLUDED ACCESSORIES	
M8 plastic cap	1pcs, Ref : WL-PC
M8 to USB cable	1pcs M8-6pins to USB Cable, 2 meters length. Ref : WL-CBL-M8-6P-USB-2M
Magnet for power on/power off	1pcs Magnet. Ref : WL-MGN
Wall mounting kit	4 pcs M5 screws+ Locknut. Ref: WL-WIFI-SCMKIT

OPTIONA	L ACCESSORIES AND SERVICES
Power-supply	Wall plug-in, Switchmode power Supply 12V @ 1,25A with USB plug. Provided with power adapter: North America/Japan/China or Europe or UK or Australia REF: WL-USB-5V-PWR
M8 Cable	M8-6Pins Cable, Waterproof (IP67) and shielded cable, cable length: • 2 meters. Ref: WL-CBL-M8-6P-2M • 5 meters. Ref: WL-CBL-M8-6P-5M
WIFI AP / Repeater / Bridge (wifi link extension)	Wireless AP/Repeater with an integrated N-Type RF connector + High Gain Antenna Wifi Access Point/Bridge/Repeater Integrated N-Type RF connector + High Gain Antenna with 9 dBdi of Gain. Casing: Outdoor UV Stabilized Plastic, Dimensions (w/o antenna): 190 x 46 mm, Weight: 196 g Antenna Connector: N-Type Connector (male), Power over Ethernet power supply (24VDC) Max. Power Consumption: 6 Watts, Operating Temperature: -40 to 80° C Shock and Vibration: ETSI300-019-1.4 Included: 1 x AC to 24VDC POE Power supply 1 x High Gain Antenna 9dBi 1 x Power adapter (EU or UK or US) Ref: WL-AP-UBIQ-TIT-7DBI for 7dBi Antenna Ref: WL-AP-UBIQ-TIT-9DBI for 9dBi Antenna
Standalone solar power system	High efficiency solar panel with Solar charging controller and Lead-acid battery Ref.: X-SOL-7AH-20W-5V-5M for USB power Ref.: X-SOL-7AH-20W-12V-5M for-EHR VERSION Ref: X-SOL-14AH-20W-4CH-5V-5M for USB power Ref: X-SOL-14AH-20W-4CH-12V-5M for -EHR VERSION Ref: X-SOL-14AH-80W-4CH-5V-5M for USB power Ref: X-SOL-14AH-80W-4CH-5V-5M for -EHR VERSION More options and references are available on X-SOLAR datasheet

WWW.BEANAIR.COM





TECHNICAL SPECIFICATIONS

OPTIONAL ACCESSORIES AND SERVICES	
Solar Panel	Polycrystalline Solar Panel for BeanDevice® Wilow® power supply Maximum Power: 5W, Optimum operating Voltage: 12 VDC Protection Frame: Aluminum Frame, Waterproof IP67 The 3W solar panel works only with LowDutyCycle & Survey/Alarm data acqusiition with battery saver mode enabled The 5W solar panel works only with LowDutyCycle, Survey/Alarm & streaming burst data acqusiition with battery saver mode enabled Country of origin: solar panel from China, assembled and tested in Germany REF: WL-SLP-5W-2M,5W Solar panel with 2 meters of cable length REF: WL-SLP-5W-5M,5W Solar panel with 5 meters of cable length
Calibration certificate	Calibration certificate provided by Beanair GmbH A static calibration method is used on a granite surface plate DIN876 Ref: WL-CERT-CAL

POWER SUPPLY	
Rechargeable battery	High density Lithium-Ion rechargeable battery with a capacity of 900 mAh
Integrated battery charger	Integrated Lithium-ion battery charger with high precision battery monitoring
Battery Life	see Battery life table herefater and battery life simulation toolkit available on our website
External power supply	 USB Power supply 5V Optional auxiliary external Power Supply: 8VDC to 24VDC compatible with solar energy harvesting





Conditions: Battery saver mode enabled , Temperature 25degC, BeanDevice listening to new config every 18h	Battery Life with Slow Measurement Rate (LDCDA) Internal LiPO Battery				
Battery Saver mode Enabled, Measurement Cycle every minute	31 days				
Battery Saver mode Enabled, Measurement Cycle every 5 minutes	65 days				
Battery Saver mode Enabled, Measurement Cycle every hour	87 days				
Conditions: Battery saver mode enabled , Temperature 25degC, BeanDevice listening to new config every 18h	Battery Life with Slow Measurement Rate (LDCDA) External 5W Solar Panel (REF: WL-SLP-5W-2M) EHR Option				
Battery Saver mode Enabled, Measurement Cycle 20s to 1 measurement per day	>= 3 years (depends on battery cycle life)				
Conditions: Battery saver mode enabled Temperature 25degC	Battery Life with Fast Measurement Rate (Streaming Burst)- Internal Battery				
Wakes up every 2 hours, Sample at 200Hz during 20s	49 days				
Wakes up every 1 hour, Sample at 500Hz during 20s	29 days				
Wakes up every 20 minutes, Sample at 200Hz during 20s	15 days				
Conditions: Battery saver mode enabled Temperature 25degC	Battery Life with Fast Measurement Rate (Streaming Burst)- with X-SOLAR-7AH or X-SOLAR-14AH				
All timing combinatios related to streaming burst option	>= 3 years (depends on battery cycle life)				
Conditions: 25degC	Battery Life with Fast Measurement Rate (Continuous Streaming)- Internal Battery				
Sampling Rate 2000Hz	9hours 10 minutes				
Sampling Rate 1000Hz	10hours 32 minutes				

Conditions: 25degC

Sampling Rate 10Hz to 2000Hz

Sampling Rate 100Hz

Internal Battery Life with Fast Measurement Rate (Continuous Streaming)-with X-SOLAR-7AH or X-SOLAR-14AH

>= 3 years (depends on battery cycle life)

15hours 36 minutes



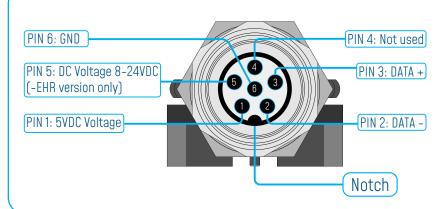


BEANDEVICE® WILOW® FRONT VIEW



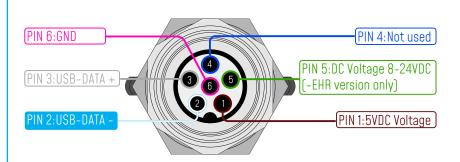
EXTERNAL POWER SUPPLY WIRING CODE

M8-6Pins socket (Male, A-Coding) - PIN ASSIGNATION



Interface Name	M8 Pin assignation
5VDC Voltage	PIN 1
DATA -	PIN 2
DATA +	PIN 3
Not used	PIN 4
DC Voltage 8-24VDC (-EHR version only)	PIN 5
GND	PIN 6

M8-6Pins Plug (Female, A-Coding) - PIN ASSIGNATION





M8-6Pins Plug

Interface Name	5VDC Voltage	USB DATA -	USB DATA +	Not used	DC Voltage 8-24VDC (-EHR version only)	GND
M8 Pin assignation	PIN 1	PIN 2	PIN 3	PIN 4	PIN 5	PIN 6
Wire Color (A-coding)	BROWN	WHITE	GREY	BLUE	GREEN	PINK









MECHANICAL MOUNTING OPTIONS

By default, the <u>BeanDevice® Wilow®</u> comes with a screw mounting lid.

Two other mounting options are available:

- Magnetic mounting, add the extension –M on your product reference
- 90° bracket, add the extension –BR on your product reference

Mechanical Mounting Options Video





CONTACT US

Headquarter:

Wolfener Straße 32 - 34 12681 Berlin

BeanAir GmbH info@beanair.com

Phone number:

+49 30 98366680



www.facebook.com/BeanAir





Email:

www.beanair.com





www.youtube.com/user/BeanairSensors



www.twitter.com/beanair

