

The MCT-SM9543 Series Ultra Low Pressure Digital Sensor JEDEC SOIC16 Standard Package Dual Ported Barb Ports Digital Temperature & Pressure Outputs I²C & SPI Protocols

DESCRIPTION

Advanced Sensors Multi Chip Technology (MCT) SM9543 Series incorporates the latest mixed signal ASIC (Application Specific Integrated Circuit) with a ultra low pressured RTV bonded silicon gage to provide a leading <u>Digital Output</u> design for medical, life science and pneumatic control industries in a small SOIC-16 package. The MCT-SM9543 Series provides a 14bit digital pressure and 11 bit digital temperature output in SPI and I²C protocols. The designs superior performance provides 1% Total Error across a wide temperature range of -10 to 60°C while the ASIC's advanced design sets safety critical operations at the forefront with internal error checking of the sensor's input and output lines. Given these features and an available lower power option; the MCT-SM9543 series is the ideal choice for OEM customers.

MCT-SM9543 SERIES



APPLICATIONS

- Medical Equipment
- Respirators
- Sleep Apnea
- Hospital Beds
- Nebulizers
- Exhaust Hoods
- Building Automation
- HVAC
- VAV
- Clogged Filter Detection

FEATURES

- Digital Temperature & Pressure Output
- Insensitive To Mounting Orientation
- 3.3 & 5.0Vdc Supply Voltages

- Low Overall Errors, 1.0%TEB
- I2C & SPI Outputs
- Custom Outputs and Ranges Available

SPECIFICATIONS	Symbol	Min	Typical	Max	Unit	Note
Performance Specifications						
Supply Voltage		2.7V	3.3	5.50	V	
Current Consumption				3	mA	
Standby Current			0.5		μΑ	-L Option
Pressure Resolution				14	bits	
Temperature Resolution				11	bits	
Output (Type 1) at Pmin			1638		cts	
Output (Type 1) at Pmax			14746		cts	
Output (Type 2) at Pmin			819		cts	
Output (Type 2) at Pmax			15564		cts	
Pressure Accuracy		-0.25		0.25	%FSS	2
Total Error Band	TEB	-1.0		1.0	%FSS	3
Temperature Accuracy			1.5		°C	
Long Term Stability			±0.4		%FSS	
Conversion Time			1.0		mS	4
Power On to Valid Data				<10	mS	5
Weight				3	grams	
Compensated Temperature		-10 to 60		°C	6	
Operating Temperature		-40 to 125			°C	6

AV Sensors AdVanced Sensor Design and Manufacture

MCT-SM9543 SERIES

SPECIFICATIONS	Symbol	Min	Typical	Max	Unit	Note
Absolute Maximum Conditions						10
Supply Voltage		-5.0		6	V	
Storage Temperature		-50		150	°C	
Package Integrity, Common Mode				50	psi	7
Proof Pressure				3x		8
Burst Pressure				5x		9
Media Compatibility		CDA, Non Ionic, Non Corrosive Gases				
Peak reflow temperature (SMT)		15s max at 250 °C				
Moisture Sensitivity Level		MSL 1				
ESD susceptibility (HBM)		±4kV				
Wetted Materials		RTV, Epoxy,	Silicon, Gold,			

Reference Conditions: Vsupply: 3.30Vdc or 5.00, Ta=25°C, Positive Pressure Port A

1. All specification at reference conditions unless otherwise noted.

2. Maximum deviation from a Best Fit Straight Line through Pmin and Pmax measured at 25°C. Errors included Pressure Non Linearity, Pressure Hysteresis and Repeatability.

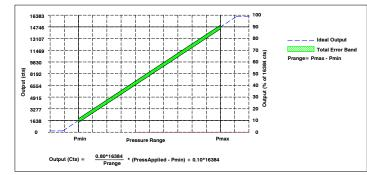
3. Maximum deviation from the Ideal Transfer Function expressed as a percentage of the %FSS over the compensated temperature range. Includes calibration errors (Offset & Span), temperature errors (Offset & Span), pressure non-linearity, pressure and thermal hysteresis. TEB Errors for mBar Ranges below

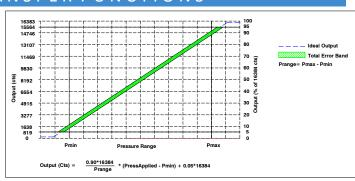
4. The time for the output DAC to be updated with new data.

- 5. The time for the output DAC to have valid data after a power on reset.
- 6. Compensated and operating temperature for mBar ranges are 0°C to 60°C and -20°C to 105°C, respectively.
- 7. Maximum pressure the sensor package can withstand without rupture.
- 8. Maximum pressure without degrading sensor's performance specifications.
- 9. Maximum pressure the silicon diaphragm can withstand without rupture.

10. Exceeding Absolute Maximum Specification may damage the device. Extended exposure beyond the operating conditions may affect device reliability.

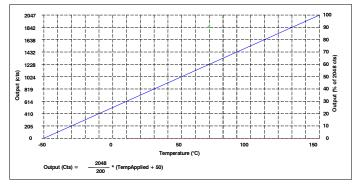
PRESSURE AND TEMPERATURE TRANSFER FUNCTIONS





Type 2, 5-95%, Pressure Transfer Function

Type 1, 10-90%, Pressure Transfer Function

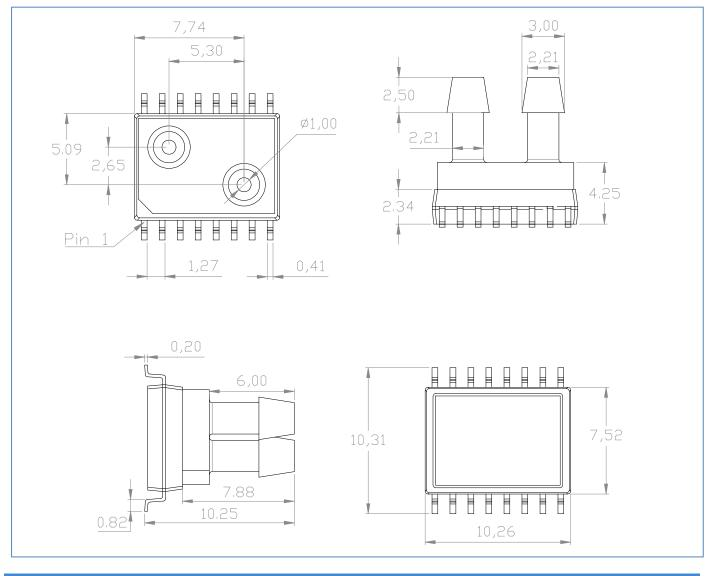


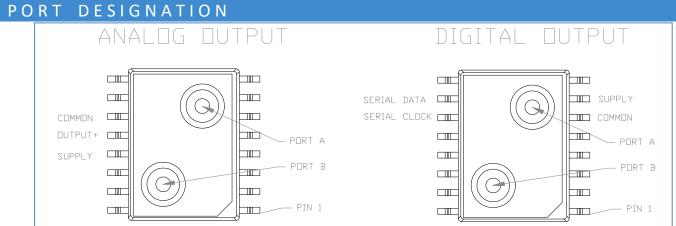
Temperature Transfer Function



MCT-SM9543 SERIES

MECHANICAL DIMENSIONS in [mm]





MCT-SM9543 SERIES

	TNUM								
Series	Port Type	Package	Pressure	Pressure	Pressure Type	Calibrated	Output	Digital	Options
		Style	Kange	Units		voltage	туре	Protocol	
MCT- SM9543	VBD=Vertical Barb, Dual	Style J= J lead SMT	Range 005 010 025 050 005 010 035 100 200 001 002 005 030 010 020 040 100	Units MB=mBar KP=kPa PS=PSI CW=cmH20	(Range Availability) [Package Availability] G= Gage (All Ranges) [All Port Types] A=Absolute (All Ranges) [All Port Types] B=Bidirectional (All Ranges) [All Port Types]	Voltage 3=3.3Vdc 5-5.0Vdc	Type1= 10 -90% of Supply Voltage Type2= 5 -95% of Supply Voltage	Protocol 11=12C, 0x28H 12=12C, 0x38H 13=12C, 0x48H [All Packages] S1=SPI [All Packages]	-G Gel Coat -PG Potted Gel
			002 005 010 020	IW=inH20					

Part Number Example:

MCT-SM9543 VBDJ005PSB3111 Vertical Barbed Dual Port, J Leaded SMT Package, -5 to +5 PSI Range, 3.3Vdc Supply, I2C Protocol 0x28H, Pmin=-5, Pmax=+ 5 PSI, 10% to 90% cts.

WARRANTY

Pressure sensors have a limited one-year warranty to the original purchaser. AVSensors will repair or replace, at its option, without charge those items it finds defective. This is the buyer s sole remedy and is in lieu of all other warranties, expressed or implied, including those of merchantability and fitness for a particular purpose. In no event shall AVSensors be liable for consequential, special, or indirect damages. This warranty does not apply to units that have been modified, misused, neglected or installed where the application exceeds published ratings. Specifications may change without notice. The information supplied is believed to be accurate and reliable as of this printing, however, we assume no responsibility for its use.