RH-W3

Inclined handles

Regular profile, aluminium



RoHS



Aluminium anodised in natural colour, semi-matte finish.

END CAPS

Polyamide based (PA) technopolymer, black colour.

STANDARD EXECUTION Threaded blind holes.

APPLICATIONS

RH-W3 series handles are particularly suitable for assembly on drawers and sliding doors.

SPECIAL EXECUTIONS ON REQUEST

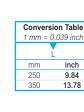
- Black and titanium colour.

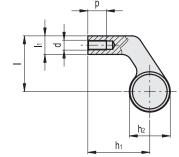
- Different lengths.

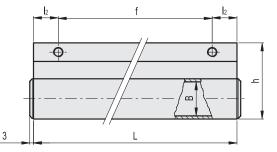
OTHER STANDARD EXECUTIONS AVAILABLE

Version RH-W3-CLEAN (see page 517).









METRIC

▼													
Code	f	L	d	р	В	h	h1	h2	I	11	12	5	
RHW3-33.210.11	210	250	M8	15	28	61.5	50	33	45	15	20	843	
RHW3-33.310.11	310	350	M8	15	28	61.5	50	33	45	15	20	1173	



Models all rights reserved in accordance with the law. Always mention the source when reproducing our drawings and photos.

Lift & Pull handles